



Business challenges

Why Packaging & Labeling updates continue to cause problems



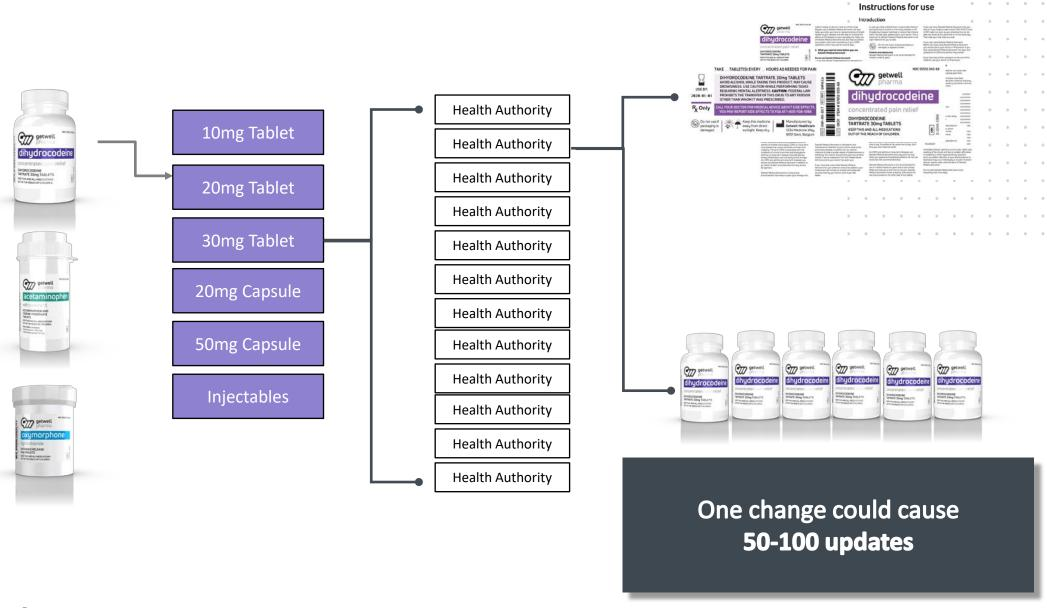
Challenges From All Angles

- Regulatory Pressure
- Need for Speed
- Risk of errors
- Demand from Patients



Packaging & Labeling







How many companies have challenges with artwork due to:

- Regulatory pressure
- Need for shorter timelines/ volume management
- Quality control
- Increased demand from patients





Digital transformation evolution



Artwork Management Digital Maturity Model



ST SAVINGS / COMPLIANCE

REACTIVE

 Decoupled workflows and processes, labeling, artwork, & content

130-150 days

ORGANIZED

- Artwork Management
 System in place with
 workflows
- Content in **different** systems
- Manual effort to copy/paste content

65-80 days

OPTIMIZED

- Fully integrated Content Ecosystem
- Content re-use library
- Translation
 Management
- Manual artwork compilation
- Text Compare artwork to Source of Truth
- E-comm / E-content synchronization

AUTOMATED

- **Template** creation tools
- Create once, re-use repeatedly
- Full automation for artwork compilation & changes
- Automated quality check

INTELLIGENT

- Artificial Intelligencedriven process optimization
- Al-led artwork compliance check
- Al-led translation with built-in compliance check
- Print-Ready
 Automation

Est. 15-20 days

Est. 5-10 days



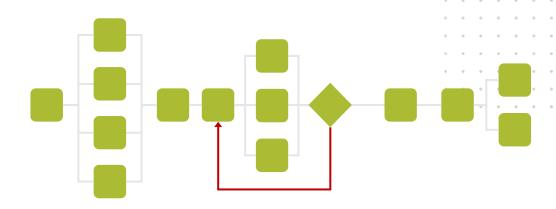
FASTER TO MARKET / OPERATIONAL EFFICIENCY

30-45 days



Artwork Management System

A collaborative labeling workflow solution that guides your team through the process of bringing Life Sciences products to patients – from content creation to market release.



- Configurable workflows to match your business processes
- Rules-based routing engine
- Integrated file management & version control
- Easy to use viewer for packaging and labeling files



Benefits of Organized stage and an AMS





Quality

Consistent process



Speed to market

Clear roles and responsibilities and deadlines



Reduced errors

Version control and auto file compares

Compliance

Full audit trails & traceability



0

0

Gain control of your content

- Content includes text, images, symbols, barcodes, tables
- Increase consistency with reusable content elements
- Increase Right First Time with use of approved content





Benefits of Optimized stage



Quality

Content consistency & re-use



Speed to market

Reduced chasing of content source & shorter review cycles



Reduced errors

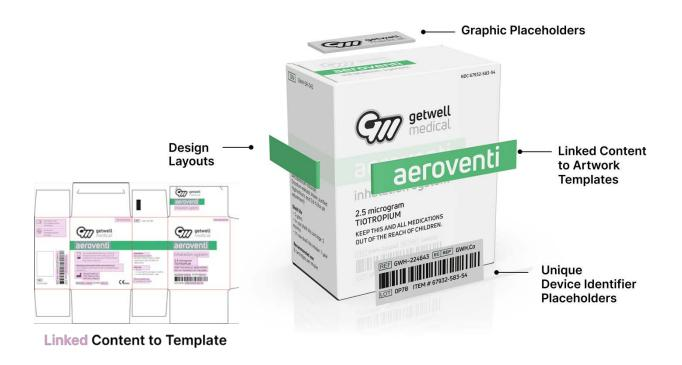
Reduced churn getting content right



AUTOMATED

Artwork Automation

- Design artwork with placeholders for content
- Link content to the artwork template
- Eliminate copy/paste, increase Right First Time





Benefits of Automated stage



Quality

Instant impact assessments on impacted artwork & drives consistency with templated artwork



Speed to market

Reduces production artist efforts



Reduced errors

Eliminate copy/paste of changes



AI for labeling & Artwork

- Esko focus is on where AI can deliver tangible benefits in operational efficiency & sustainability
- Al as a Complement, not a Replacement
 - Embedding AI in our solutions to enhance user capabilities
 - No extensive AI training
 - No significant disruption to workflows



Examples of AI











Benefits of AI

Across the board boost in all areas



Quality



Speed to market



Reduced errors

Compliance











Customer cases



A Forrester Total Economic ImpactTM study commissioned by Esko - October 2024

Some key findings from the study



240% ROI

within three years.



30% productivity gains

for core packaging team members worth \$2.5 million.



\$1.8 million

in revenue gains through increased speed to market.



WebCenter Customer Automated Leaflets

Increase Quality

 Less errors, reduced recalls – typically 80% of recalls are caused by Content errors

Content Re-use

Approve once, translate once, re-use over and over

Productivity

 Reduce admin/non-value add work and increase capacity (by as much as 30%) with same # FTEs

Traceability

Impact analysis/better opportunities to plan, predict and collaborate

Faster to Market

Reduction of lead time

Typical savings for 2,660 SKUs/Leaflets: €2,777,280 per year Typical savings for 1,520 SKUs/Leaflets: -\$780,000 per year

"Produce more, faster, with the same FTEs
Eliminate copy and paste, reduce
non-value add activities
Prevent errors and recalls"



Summary

- It's a journey, not a destination
- Technologies are rapidly changing, but don't delay getting onboard
- The Digital Maturity Model is a great tool to assess where you are today and think about your future state
- Thinking in terms of stages is a good way to make manageable changes





Come and see us at our booth to discuss what your next steps should be





Zeynep Balci
Sales Manager – EMEA

Zeynep.balci@esko.com



Stefanie Jabs

Pre-Sales Manager – EMEA

<u>Stefanie.jabs@esko.com</u>



Thank you Any questions?

